
Meta Quest Parent Guide





Introduction

Building on <u>Meta Quest 2, Meta Quest 3</u> uses breakthrough mixed reality to provide new, immersive experiences. With a variety of engaging and educational experiences rated "E" for everyone or for ages 10+, families can explore the depths of the ocean, tour Machu Picchu, visit the International Space Station, orbit Jupiter, or simply play their favorite games.¹

Helping create safe, positive experiences for everyone on the Meta Quest 2 and 3 is a top priority – especially for young people. Parents want to protect their children when using devices and playing games – and now, account and supervision tools are available on Meta Quest 2 and 3, as well as Meta Horizon Worlds, so parents can manage parental supervision controls, privacy settings and more. For parents and guardians, it can be hard to know where to start. If you are considering virtual reality (VR) or mixed reality (MR) for your family, this guide will help give you the support and information you need to design an age-appropriate experience for your preteen or teen on Meta Quest.

1. The majority of Meta Quest Store content is rated for ages 10 and up by both the Entertainment Software Ratings Board (ESRB) and the International Age Rating Coalition (IARC).

Parent-managed accounts and supervision for preteens ages 10-12

<u>Parent-managed accounts</u> are available on Meta Quest 2 and 3 for 10-12 year olds (ages may vary by region). These accounts <u>require</u> parent setup and come with additional built-in protections and supervision tools, including:

Apps + Content	Parents must approve which apps their preteen can use.		
	If parents choose to allow their preteen access to the Meta		
	Quest Browser, certain categories of content, including		
	gambling, weapons, and sexual content, are automatically		
	filtered from view.		
Social Features	Meta <u>Horizon profiles</u> for children between 10-12 years old are		
	set to private by default. This means anyone who wants to		
	follow a preteen, must be approved by either the child or their		
	parent.		
Screen Time	Parents can view how much time their preteen is spending		
Screen Time			
	within Meta Quest 2 and 3, and set time limits and breaks.		
Privacy	Ads are not served to this age group.		
	Information Meta technologies collects about preteens on the		
	Meta Quest 2 and 3 is used to deliver age-appropriate		
	experiences across our app store. For example, we'll only		
	recommend age-appropriate apps.		



Parental supervision for teens ages 13-17

Parents can collaborate with their teen to customize supervision <u>tools</u> for an age-appropriate experience:

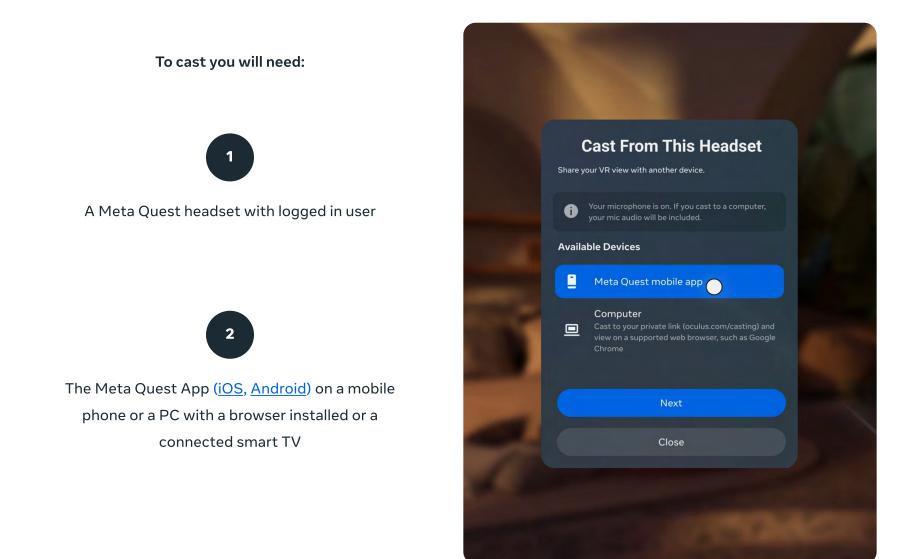
Apps + Content	Parents must approve teen access to apps that they aren't old
	enough to use based on the Meta Quest Store age ratings.
	Parents can block specific apps.
	Parents can set up content filters for the Meta Quest Browser
	(gambling, weapons, sexual content and more) or disable
	access to the Meta Quest Browser.
Social Features	Parents can see who their teen follows and who follows them.
	Parents can block built-in Meta Quest 2 and 3 social features
	such as parties, chats from VR, Messenger, and posting on
	Facebook from VR. ²
Screen Time	Parents can view how much time their teen is spending within
	Meta Quest 2 and 3 and set time limits and breaks within Meta
	Quest 2 and 3.
Privacy	We use only the age and general location of a teen to
	determine which ads they see. Learn more <u>here.</u>
	Everyone using Meta Quest must follow our <u>Code of Conduct</u>
	for Virtual Experiences.

2. Apps from third parties may have their own social features which are not managed by Meta Quest parental supervision. Parents can check individual app capabilities within the Meta Quest Store.



View your child's experience with casting

You can use a mobile phone, PC, TV or monitor to cast a player's Meta Quest 2 or 3 experience so that you and others can watch and listen in, in real-time.



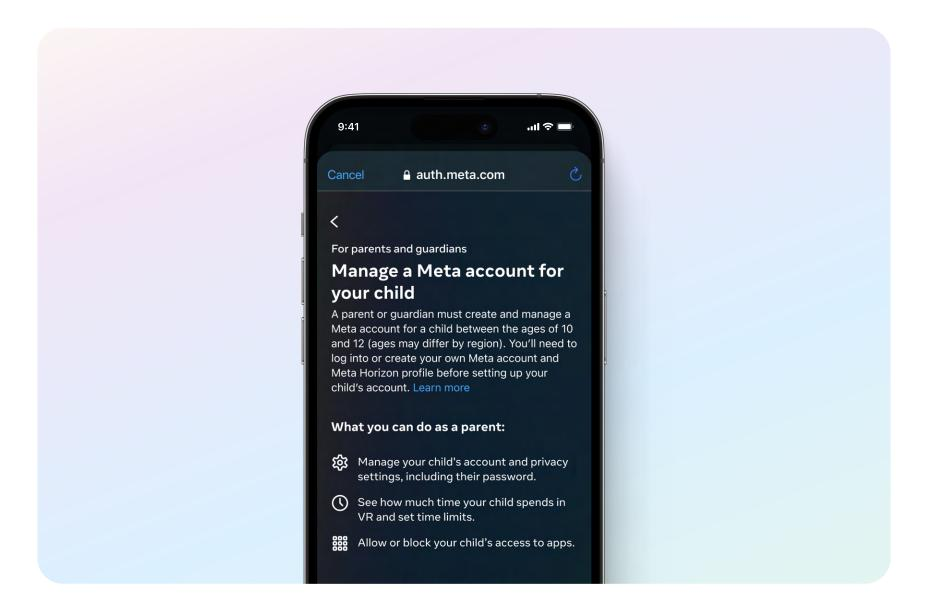
A Meta Quest 2 or 3's primary user can cast to a mobile phone. The primary user needs to be logged in playing the Meta Quest 2 or 3 and logged into the Meta Quest mobile app on a mobile device. For more detailed information on casting check out our <u>help center guide</u>.



Getting started on setting up Meta Quest 2 and 3 for preteens ages 10-12

Parent-managed accounts for 10-12 year olds

You can check out our <u>Help Center</u> to learn how to set up a parent-managed account on <u>Family</u> <u>Center</u> on the web or within the Meta Quest app.



Since parent-managed accounts require supervision, all supervision capabilities are automatically enabled upon account setup. These supervision tools are available on <u>Family</u> <u>Center</u> on the web and through the Meta Quest app <u>(iOS, Android)</u>.



Getting started on setting up Meta Quest 2 or 3 for teens ages 13-17

Teens

Since parental supervision is optional for 13-17 year olds, you'll need to collaborate with your teen and either send them an invite or have them send you an invite to set up supervision.

	×
nvite your teen?	
wite your teen to use supervision on Meta Quest and Meta Horizon.	
once your teen has accepted, you can:	
See how much time they spend in VR and set time limits.	
See which apps they use and their purchases, downloads and gifts.	
See who follows your teen and who they're following in VR.	
\bigotimes Allow or block their access to apps, purchases and features.	
View and control the safety settings of some apps, including Meta Horizo Worlds.	n
here are limits to what you can do as a parent:	
You can't change the way they choose to appear in VR.	
Your teen owns their account. Only they can do things such as delete thei account or change their password.	r
ither of you can remove supervision at any time.	
Create link	
Invite your teen by sending them an invitation link. Your email address (mail@mail.com), nar username will be shared with your teen when they receive an invitation.	ne and

When your teen invites you to supervise their experience, you will receive a link that takes you to Family Center to accept the invite and configure supervision settings. Check out our <u>Help</u> <u>Center</u> for more information on how to get started.



Ç

Х

>

Accept invite from Alex Barnes?



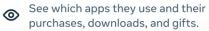
AА

Betty Barnes (bettybarnes) will supervise Alex Barnes (alexbarnes).

Alex Barnes has invited you to support their Meta account.

Once you accept, you can:

O See how much time they spend in VR.



See your followers and who you're following in VR.

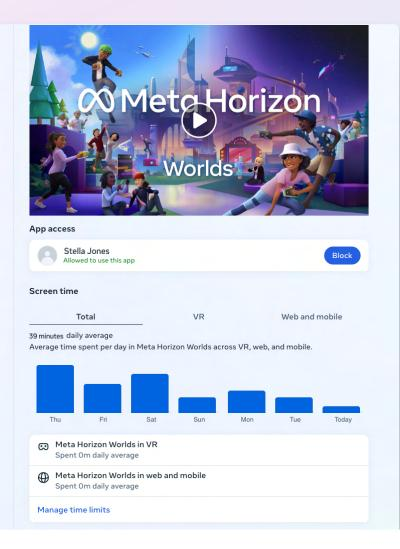
Additional tools and default settings in Meta Horizon Worlds for teens ages 13-17

Parents can also set <u>supervision settings</u> for teens that have access to Meta Horizon Worlds. Meta Horizon Worlds is an immersive experience where people 13 and up can play games, enjoy concerts and live comedy events, connect with others from around the world and express themselves as they create their own virtual experiences on Meta Quest, mobile devices, and the web. 13-17 year olds on Horizon Worlds have additional built-in, default tools and settings:

Personal Boundary	A personal boundary and voice mode are switched on by			
	default. Personal boundary prevents others from getting too			
	close to a teen's avatar and voice mode garbles the voices of			
	those that don't follow them back, making them sound			
	unintelligible.			
Chat Filters	In-world text chat has blurred chats and chat filters on by			
	default. These tools obscure or hide messages from people			
	your teen doesn't know or may find offensive.			
Age Appropriate	Mature world and event ratings prevent teens from finding,			
	seeing, or entering spaces that contain mature content.			
Daily Limits	Supervision on Family Center or the Meta Quest app allows			
	parents to set daily time limits and schedule breaks for their			
	teen, or choose to block access to Meta Horizon Worlds.			
	You can also <u>learn more</u> about the safety and privacy tools			

You can also <u>learn more</u> about the safety and privacy tools available to teens within Meta Horizon Worlds.

Meta
Family Center
Supervision on Meta Quest and Meta



Horizon			



Conclusion

We hope you find this guide useful and recommend checking out the <u>Parent education hub</u>, <u>Family Center</u> and our dedicated <u>safety page for parent-managed accounts</u> to learn more. Be sure to check these resources often, since we're rolling out additional tools to help create an age-appropriate experience for preteens and teens on Meta Quest. Also, check out <u>Meta Quest</u> <u>on the Meta Store</u> to learn more about its features and experiences.

Additional Resources

Children and the use of virtual reality headsets Meta Quest in the Meta Store Responsible Innovation Page Parent-managed account help articles ConnectSafely Parent Guide



Meta